**International Research Journal of Ayurveda & Yoga** Vol. 5 (4),20-32, April, 2022 ISSN: 2581-785X:<u>https://irjay.com/</u> DOI: <u>https://doi.org/10.47223/IRJAY.2022.5403</u>



# Non-Pharmacological Approach of Food & Yoga to Mollify Tension-Type-Headache Induced by Stress Incited *Dharan* of *Kshudha Vega* (Suppression Of Urge Of Hunger)

### Pooja Raj,<sup>1</sup> Kirti R. Bhati<sup>2</sup>, Ravindra.P.Patwardhan<sup>3</sup>

1-PG Scholar, Department of Swasthavritta and Yoga, Bharati Vidyapeeth (Deemed to be University), College of Ayurved, Pune 2-Associate Professor, Department of Swasthavritta and Yoga, Bharati Vidyapeeth (Deemed to be University), College of Ayurved, Pune

3- Professor, Department of Swasthavritta and Yoga, Bharati Vidyapeeth (Deemed to be University), College of Ayurved, Pune.

#### **Article Info**

#### Article history:

Received on: 16-03-2022 Accepted on: 22-04-2022 Available online: 30-04-2022

#### Corresponding author-

Kirti.R. Bhati, Associate Professor, Department of Swasthavritta and Yoga, Bharati Vidyapeeth (Deemed to be University)College of Ayurved, Dhanakwadi Educational Campus Pune-Satara Road, Pune-411043, Maharashtra, <u>E-mail -kirti.bhati@bharatividyapeeth.edu</u>

### **ABSTRACT:**

Disorders caused by men's imprudence and indulgence in unhealthy lifestyles lead to the development of lifestyle disorders. Suppression of natural urge of hunger is commonest & frequent health perilous.

**Objective:** To investigate the role of *Bhramari Pranayam* in the prevention of tension-type headaches, as well as to provide facts on the necessity of eating timely.

**Material & Methods:** The study was a prospective, parallel, randomized controlled trial. After approval from Institutional Ethical Committee, Clinical Trials Registry (India), 30 participants with the onset of headache in the past just before mealtime &  $\geq 3$  months were enrolled for study after determining the inclusion criteria & taking consent from the outpatient-inpatient department of the concerned institute and were divided into two groups. Group A participants were counseled for only timely consumption of food & Group B participants were counseled for timely consumption of food along with *Bhramari Pranayam* for 45 days. All patients were asked to maintain a headache diary.

**Observation and Result:** The results of the treatment were assessed based on relief in signs and symptoms of the assessment criteria. The mean age interval was 30-40 years. Stress was a common factor in all participants, skipping morning meal habits were common in 53.33% of males,66.67% of females.48% participants had an irregular sleeping pattern.96.67% showed gradual onset of tension headache, tight quality 46.66% & temporal-frontal as the commonest site of pain in 36.67%.

**Conclusion:** *Bhramari Pranayam* along with timely consumption of food showed a better effect.

Keywords: Adharniya Vega Kshudha, Bhramari Pranayam, Kshudha Vega, Tension-Type-Headache

### **INTRODUCTION:**

Irregular eating habits, suppression of natural urges, lack of proper sleep have become part of our lives.<sup>1</sup>The tension

associated with stress concentrates on the head muscles and nerves. Chronic activation of the stress response can result



This work is licensed under a CC BY 4.0 License

in wear and tear on the body<sup>2</sup>, which can eventually lead to disease. "Stress can (a) contribute to the start of a headache problem, (b) hasten the progression of a headache disorder into a chronic illness, and (c) provoke and intensify individual headache episodes. Stress can exacerbate headache-related impairment and lower quality of life on its own. Finally, the headache itself can be a source of stress, jeopardizing an individual's health and well-being.<sup>3,4</sup> The origin of tension headaches has remained a mystery despite several clinical and neurophysiological research. Research demonstrates the importance of timely meals and their health benefits. Many types of research evaluated the role of Bhramari Pranayam in a variety of health issues, but no specific role for Tension-Type Headache (TTH) & stress-induced Kshudha Vega Dharana (suppression of urge of hunger) in lifestyle that causes headaches had been revealed.<sup>5</sup> Breakfast is essential to a person's health, and skipping it may have a significant impact on metabolism. Nutrient intake is critical to the nervous system's and behavior's proper operation. Nutritional deficiency may be a complication of suppressing the urge of hunger. The most prevalent nutritional deficiency worldwide among females is iron deficiency anemia.6

#### **METHODS:**

#### **Trial Design & Site:**

A parallel-group trial was conducted, before and after the intervention study in the outpatient and inpatient department of the Bharati Vidyapeeth (Deemed to be University) College of Ayurved and Hospital, Katraj, Dhankawadi, Pune, Maharashtra. India.

#### Sampling Assortment & Participant Selection:

The case-control ratio was maintained at 1:1 without matching. The population of the study was the individuals who had onset of Tension Headache due to stress-induced suppression of natural urge of hunger in the past just before the meal time & chronic in nature in simple words those who skip morning meals. Individuals visiting the hospital's OPD and IPD for diet or stress counseling from various departments of the concerned institute were interviewed for stress-induced kshudha vega dharana((suppression of urge of hunger), leading to tension headache, and after receiving consent and determining the inclusion criteria, they were enrolled in the study, and they were further divided into two groups: Group A:15 Patients were guided for timely consumption of food for a period of 30 days. Group B:15 Patients were guided for Bhramari Pranayam along with timely consumption of food for a period of 30 days. Consent was taken from each patients. Systemic and

general examination was done. *Bhramari Pranayam* was taught to Group B patients by experts for 7 days along with self practicing it for 30 days. Two Groups were compared for it's effect. A special case proforma consisting of basic information about the participants & families, a questionnaire to assess the level of stress by Perceived Stress Scale-4(PSS-4),<sup>7</sup> a semi-structured questionnaire based on textural symptoms of suppression of the urge of *Kshudha* (hunger) according to *Charak Samhita<sup>8</sup>* was used to assess the impact of suppressing the urge of hunger on physical health & dietary intake habits of participants & for *kshudha* (hunger) assessment increased meal frequency was observed before treatment (BT) & after treatment (AT)[**SupplementList1**]<u>C:\Users\admin\AppData\Local\</u>

<u>Temp\Rar\$DI87.608\Revised Manuscript\Supplement List</u> <u>1.docx</u>. For assessment of Tension-Type-Headache ICHD (Beta3) Classification was used.<sup>9,10,11</sup> After trial commencement, the inclusion of one more exclusion criteria was made i.e exclusion of participants having headaches due to refractive error & unused optical glasses after correction of refraction as it is one of the trigger factors.

#### Eligibility Criteria: Inclusion Criteria:

- 1. Patients presenting with Tension-Type-Headache due to *Kshudha Vega Dharan* (suppression of urge of hunger)
- 2. Age between 18 to 60 years
- 3. Both males and females
- 4. Patients who had maintained the headache diary or had visited for regular follow-up were included<sup>12</sup>
- 5. Patients presented with headaches striking just before mealtime.

#### **Exclusion Criteria:**

- 1. Toxic and other major diseases (like Cardiac, Respiratory systems), psychiatric and seizure patients.
- 2. Headache aggravated by overuse of medications.
- Patients having migraines, Secondary Headaches, Head Injury induced Headaches, IIH (Idiopathic Intracranial Hypertension), ICP (Intra Cranial Pressure), Sinusitis, Aneurysm, Cough Headache, Google Headache, Hangover Headache.
- 4. Any other causative factors are other than *Kshudha Vega Dharan* that induced headache.
- 5. Headache due to refractive error & unuse of optical glasses after correction of refraction.

#### Method of Recruitment:

After approval from the Ethical Committee, Clinical Trials Registry (India)(CTRI/2021/02/031277),30 Participants of stress-induced *kshudha vega dharan* (suppression of urge of hunger) triggering Tension-Type-Headache were selected randomly by computer-generated numbers from the concerned institute. We screened participants who visited the site for stress counseling, dietary intake guidance, lost body weight due to unknown reasons, felt generalized weakness, unknown headache & mild to moderate body ache the whole day(n=62).

#### Case Definition of Stress:

The body's non-specific reaction to any demand for change. Just like shutting off the fan in the middle of a hot summer day stresses our bodies, so does suppression of any form of vega (urge). Hunger suppression works as a stressor on the body, causing a headache right before mealtime.<sup>13</sup> According to the *ayurvedic* text of *Charak Sutrasthan* 17/10, disturbed *manasantap* (psychic) is the primary cause of *shirashula* (tension headache)<sup>14</sup>.

#### Case Definition of Tension-Type-Headache:

CTTH has been defined as having a dull, pressing, or tight quality pain, mild to moderate in strength, has a high frequency (> 15 headache days per month) for more than 3 months, A minimum of two of the following characteristics must be present in each variety:

- 1. Bilateral location
- 2. A pressing or tight (non-pulsating) quality
- 3. Mild or moderate-intensity

4. Not aggravated by routine physical activity and not accompanied by nausea and vomiting. Photophobia or phonophobia may be present, but not both<sup>11</sup>

#### Study Setting

It was a single-center trial conducted in the outpatient and inpatient department of the concerned institute hospital.

#### Intervention:

#### **Case-Control**:

Later, deciding on inclusion criteria, participants agreed to consent after reading the patient information sheet (PIS), and enrollment of 15 participants in Group A, they were advised to consume meals on time mainly morning meals while not repressing the natural urge of *kshudha* (hunger) at any point in time in a day for continuous 30 days.

#### **Case Experimental:**

After completing the practice under professional supervision for 7 days, 15 participants in Group B were advised to consume meals on time mainly morning meals

and to practice *Bhramari Pranayam* regularly between 5 to 7 a.m. for 30 days.

#### Standard Operating Procedure(SOP):

- 1. Sit in Padmasana or Sukhasana.
- 2. Spine erects, eyes closed.
- 3. *Shanmukhi Mudra* performed i.e. (plug the ears with respective fingers or thumb).
- 4. Then inhale and exhale forcibly with a humming or buzzing sound.
- 5. Feel the sound and vibrations produced by this breathing technique.
- 6. Awareness was noted in the head making breathing steady and even and in the *Adyna Chakra*.<sup>15</sup>

#### Time of the Practice:

*Pranayam* was given 30 days to perform. Before sunrise, early in the morning (between 5 to 7 a.m.) because oxygen content is maximum in the air & the mind is clear from any thought processes.

#### Method of Training:

The practice was initially for 1 time/day with 5 cycles of breathing followed by one min rest from one cycle of *Bhramari Pranayam*. For practicing sessions participants were trained the very day at the very time and were asked to attend the online session for the rest of the days at the predecided time. Participants maintained a headache diary and were advised to call the investigator at any given point in time in case they had any queries. *Pranayam* for the 1st week ensuring that patients hold the bee sound in one breath for approximately 15 seconds alone before adding 1 breath cycle to the previous one every next week & gradually increasing to a maximum of 10 cycles of breathing depending on breathing capacity.<sup>16</sup>

#### Follow Up:

Follow-up was done periodically  $1^{st}$  on the  $7^{th}$  day,  $2^{nd}$  on the  $14^{th}$  day,  $3^{rd}$  on the  $21^{st}$  day,  $4^{th}$  on the  $30^{th}$  day & Post-treatment follow up on the  $45^{th}$  day. The follow-ups were taken up once a week over a phone call to assess the regularity of practice of *Pranayam* and also to keep the subjects motivated.

#### Withdrawal:

When the patient did not practice *Bhramari Pranayam* as per training after 7 days and did not maintain the daily diary of headache, or did not attend the follow-up call after 7 days every week he/she was withdrawn from the research and was considered a dropout(n=2).

#### **Outcomes:**

#### **Primary Outcome:**

In Ayurveda, 1st line of treatment is avoiding the cause is the treatment. By avoiding the stress-induced suppression of the natural urge of *kshudha* (hunger) one can avoid the corresponding triggering cause for Tension-Type Headache. *Bhramari Pranayam* may operate as a therapy for both the body and the mind. *Kshudha* (hunger) aggravates *vata* dominant[**Table5**]<sup>17,18,19</sup>, *tridosha* (three humoral), producing vitiation of *Shira* (head) residing *mana* (psychic) & *rakta* (blood) in the *Shira* (head), leading to *srotodusti* (nervous channel disturbance) and the formation of tension-type-headache.

#### **Secondary Outcome:**

To draw attention to the health problems created by the suppression of the urge of *Kshudha*(hunger), as well as to examine its impact on physical and mental health. The contemporary interpretation of the preceding themes in light of today's lifestyle highlights the importance of eating on time in obtaining mental and physical wellness.

#### **Statistical Method:**

The data were analyzed by using Statistical Package for Social Sciences (SPSS) version 21. Continuous variables which included age of the patients, pain severity, CTTH quality, intensity, frequency, sleep quality, *Kshudha* (hunger) frequency, etc. were reported as mean. Categorical data of patients were reported as frequency and proportions. The significance level was kept at p<0.05. Wilcoxon test was used to see the effect of somatic complaints, Mann-Whitney's U test was used to compare the difference, percentage of improvement values in somatic complaints between the groups. T-test was used to analyze the stress levels between the groups just before and after treatment. And for the remaining data, the mean was compared between the groups.

#### **OBSERVATION AND RESULTS:**

A total of 62 participants were screened for eligibility and 32 met eligibility criteria and are randomized between Feb 2021 to Nov 2021 & the results of 30 participants were analyzed. All randomized participants in group A(n=15) who were counseled for timely consumption of meals, especially morning food and not to suppress the urge of hunger at any given point of time completed the trial while in group B(n=17) 15 participants practiced *Bhramari Pranayam*[Fig.1] with timely consumption of meals especially morning food completed the trial and 2 were dropouts due to inefficient to follow study protocol due to

more male participants allocated in Group B.Follow up and analysis of 30 participants were done for the study[Fig2]. The maximum, no of participants was of 30-40 years of age. Males were dominant. 67% of participants were married, 40% were of vataj-pittaj prakruti, and was determined by the online tool for assessment of prakruti(body constituent)<sup>20</sup> 30% of participants were from the marketing field.45% were addicted to tea. 53% of participants followed a vegetarian diet in their lifestyle. Skipping Morning Meals habit was found common in 90% of the participants. 10% of participants showed untimely food consumption. 48% showed an irregular sleeping pattern. Stress was found common in 90% of participants. Gradual onset of Headache was found common in 96.67% no. of participants. Temporal + Frontal [36.67 %] was found to be the most common site of Headache with tightness [46.66%] in participants.The mean increment in the Karshya (emaciation)<sup>21</sup>, daurbalya (weakness), vaivarnya (discoloration), angamarda (body ache)<sup>22</sup> score was significant as observed by the Wilcoxon test (as p value<0.05) [Table 1]. As the p-value was >0.05 in both the groups by Mann-Whitney's U-test [Table2], but, the percentage of improvement in Group B was more effective on the above parameters than in Group A. The mean grade of aruchi (anorexia) which showed improvement after 30 days were similar in both the groups i.e 90.63% on the 45th day in group A and 90% in group B., Also, the percentage of improvement was seen similar in both, Group A was more effective in *aruchi* (anorexia)<sup>22</sup>. Bhrma (dizziness)<sup>23</sup> was not found in any participants in either of the groups. There was no statistically significant difference between Group A and Group B on Duration of Headache, Nature of Headache & Characteristic of Headache as p value>0.05 by Mann Whitney's U-Test, but a percentage of improvement was seen in Group B[100%] by Wilcoxon Test as p value<0.05. There were no participants in group A or group B who exhibited the symptoms of nausea, photophobia, phonophobia, or vomiting. Furthermore, headache has not been linked to any other disorder or triggers that any participants were aware of in both groups. Group B showed better results on Perceived Stress Scale (PSS-4) after treatment as shown in [Chart1][Table3] Kshudha (hunger) was significantly improved in group B participants as compared to group A.

time constraints. Baseline demographic and clinical

characteristics were similar in both the groups except for

### **DISCUSSION:**

Assessments: A higher incidence of CTTH was recorded in the age group of 30-40 years. It may be due to lack of time for healthful eating is named as a common reason for eating outside food and convenience foods(takeaway or prepackaged), also eating on the run is associated with poor dietary intake as this age group peoples are at the verge of establishing themselves on economical status. The maximum impact on Males[63%] was substantial as the work hours per week were associated with time-related barriers to healthful eating and stressful life to achieve work goals and ignorance of health goals.[67%] of participants were married in the study. Married persons might have family problems or problems with a life partner, leading to a stressful life. Some married peoples also lead a life of a bachelor and go outside the hometown to earn a better livelihood which itself is a stressful condition and contributes to skipping meals or untimely meals as a triggering factor for CTTH.[30%] from marketing is substantial due to stressful working hours, pressure to achieve the daily target, imbalance in work and hurry-curry-worry lifestyle, social duty towards society, and also limited knowledge to eat healthy food.[40 %] belonged to vata- pitta prakruti probably due to vata-pitta peoples are prone to worry, anxiousness & when *vata* along with *pitta* gets imbalance it manifests in the body as digestive challenges, karshva (emaciation), daurbalva (weakness), vaivarnya (discoloration), agnimandhya (body ache), ama uttpatti (toxin accumulation).53% followed a vegetarian diet in their lifestyle. 45% of the patients were addicted to tea which is one of the triggering factors of TTH and suppressing the urge of hunger, and vitiation of *vata* in the body. Irregular Sleep was found in [73.33%] in Group A and [66.67%] in Group B. Though it is one of the triggering factors of CTTH. Skipping Morning Meals habit found in [53.33%] male patients & in Group A and [66.67%] female patients in Group B it may be due to family liabilities apart from professional life, Limited time to do things, mood swings, habitual of skipping morning breakfast, or lack of knowledge about the importance of morning breakfast. Untimely Food Consumption was found in [13.33%] in Group A and [6.67%] in Group B due to a regular habit of doing that, limited time for food intake, laziness.There was no statistically significant difference between Group A and Group B on Karshya (emaciation) with a p value>0.05. Bhramari Pranayam with timely consumption of food both was effective, but the percentage of improvement in Group

24

B[100%] was greater than in Group A[57.69%]. Group B[100] was more effective due to calming effect of Bhramari Pranayam on chinta manobhavas (stress) in the shirapradesh (head region) which pacifies vitiated vata promoting digestive fire. This ahara rasa vyapta vayu (digestive juice) is unable to provide optimum poshan (nourishment) to rasadi dhatu (tissue metabolism) promoting karshyata (emaciation).<sup>24</sup>There was no significant difference between Group A and Group B on Daurbalya (weakness). But Group B was more effective as compared to Group A on rasadhatu sara (nutritional juice). This could be because the *ahara* (food) was given at the right time, combined with Bhramari Pranayam which calmed the mana (psychic) releasing the relaxin hormone fulfilling nutritional & calorie requirements. No statistically significant difference between Group A and Group B on vaivarnya(discoloration). But, the percentage of improvement in Group B was more effective as compared to Group A which may be due to improvement in rasa dhatu (tissue metabolism) and nourishment of the body at the tissue level after timely & routine consumption of food. There was no statistically significant difference between Group A and Group B on angamarda (body ache)as the p-value was greater than 0.05. Bhramari Pranayam boosts of routine intake of food at the proper time and in quantity provided necessary nutrition to the mamsa dhatu (muscles of the body), alleviating the vata, boosting metabolism. Aruchi (anorexia) has shown a slight percentage improvement in Group A[90.63]% in comparison to Group B [90.00%], this may be due to taking timely food & in proper quantity which might have improved rasavaha srotas dushti (blood channels) and (gastrointestinal  $(tract)^{25}$ . annavaha sroto dusti Suppression of the urge of Kshudha (hunger) to prolong slows the Jatharagni(digestive fire) which gives rise to Aruchi(anorexia). The difference between hunger and fasting is explained in [Table 4].<sup>26</sup>There was no statistically significant difference between Group A and Group B in duration, nature & characteristics of Headache, in the management of Chronic Tension-Type- Headache Induced by kshudha (hunger). Acoustic vibration might be playing a key role in producing the effect of Bhramari Pranayam on the brain and whole head. The hypothalamus sends impulses to the parasympathetic nervous system which helps to tune the whole neuroendocrinal system to function in a harmonious and synchronized way. Group B was more effective compared to Group A in the management of Chronic Tension-Type- Headache Induced by Kshudha (hunger). This may be due to the continuous

and regular practice of Bhramari Pranayam which has instantly calmed the mana (psychic) situated in the Shira Pradesh (head region) acc. to ayurved. The parasympathetic nervous system is linked with a peaceful and composed status of body and mind. Pranayam increases the oxygenated blood supply to the head.<sup>27</sup> This fulfills the need for nutrients and water in the tissues and reduces strain on the nerves. Other symptoms which include photophobia/phonophobia, nausea and vomiting, and headache not attributed to another disorder showed no change as no participants in both groups had these symptoms.Noradrenalin, a substance that works as a hormone and neurotransmitter in the nervous system, really increases with a deeper breath and vibrates while exhaling, attributable to Bhramari Pranayam. Group B is more effective as compared to Group A on the Stress Test in the management of Tension-Type- Headache Induced by Kshudha (hunger) as the mental health percentage score in Group B[12.57%]was more as shown in [Table3]. A percentage of improvement was seen in Group B[100%]which was more than Group A[76.47%] hence, Group B was more effective as compared to Group A in Kshudha management as acoustic vibration played a role in producing the effect of Bhramari Pranayam in the brain and throughout the head, stimulating the cerebral cortex to send impulses to the hypothalamus, which controls the pituitary gland and is the hunger and thirst center in the brain. Improved agni (metabolic fire) and regular food have provided necessary nutrition while intake channelizing the *prakrut gati* (normal movement) of *vata* and gradually increasing Kshudha (hunger) management.

Mode of Action: Mind and body are not separate entities, the sthula (gross body) form of the mind is the body, and the sukshma (subtle body) form of the body is the mind. Bhramari Pranayam works by improving circulation and soothing the sympathetic nerves. It balances the sympathetic and parasympathetic nervous systems and reduces stress, cerebral tensions anger, anxiety, and insomnia.<sup>28,29</sup> Consumption of meals only when hungry promotes prakruti (body constituent) functioning of agni (metabolic fire), less formation of ama (toxin), and good uttam rasa (nutritive juice) formation. Nitric oxide stimulates the parasympathetic nervous system, which increases metabolic activity, activates the nervous system & resumes digestion acoustic vibrations produced by one's voice box which stimulates the hypothalamic activity of hunger is controlled by life prana vayu(30). Which promotes preenan (nourishment) of weekend dhatus (tissues), promoting uttam dhatu sarta (good nutritive

25

juice). This causes an increase in rasa-rakta dhatu (circulatory fluid & blood cells)and the pacification of developed symptoms of suppression of urge of hunger dropping along with the decrease of accumulation of *vata* sthanashansraya in the shira pradesh (head region) and a decrease in TTH. The Intervention of Bhramari Pranayam calms mansik bhavas along with vitiated mana suited in Shira Pradesh(head region) which increases the capacity of Swa vishya Grahan(sensory object), increases the capability of rasaindriva karma(sense of taste). Consumption of ahara(food) at the time of kshudha vega promotes uttam rasa uttpatti(good digestive juice) which improves agnimandhya (low metabolism) and lowers ama (toxins) formation. Preenan (nourishment) of uttam rasa (best digestive juice) to dhatu (tissues) & uttam dhatu sarta which promotes the development of rasa and rakta dhatu leading to the shaman of lakshanas (alleviation of symptoms) of kshudha vega and promoting of prakrut gati of vata in amashay which ultimately decreases sthanasamshray (location of disease) of vata in Shira Pradesh (head region). All previous work on the subject had been concluded before initiating this research, and additional research had been focused to avoid duplication of effort. There has been research that has studied and evaluated the role of Bhramari Pranayam in a variety of health issue<sup>30,31</sup> but no specific role for TTH & suppression of urge of kshudha vega dharana (hunger) in stressful lifestyle that causes headache had been revealed and the role of Bhramari Pranayam in such settings.

#### **CONCLUSION:**

*Bhramari Pranayam* along with timely consumption of food showed a better effect in the management of Tension-Type-Headache induced by suppression of urge of *adharniya* –*vega* –*kshudha*, the integrated non-pharmacological treatment showed relief from symptoms like *kshudha* (emaciation),*daurbalya* (weakness), and *angamarda* (body ache). By improving relaxing hormones it made the bodywork systematically by lowering stress and increase in hunger and appetite along with normalizing metabolism by aligning *vata gati* in the normal direction.

Acknowledgment: We would like to express our heartfelt appreciation to Mrs.Ashwini Manglekar (Statistician) for her assistance in evaluating the data. Source(s) of funding: None. Conflict of interest: None

### **REFERENCES:**

- Martins-Oliveira M, IsauraTavares, J.Goadsby P. Was it something I ate? Understanding the bidirectional interaction of migraine and appetite neural circuits. Brain Res [Internet]. 2021;1770(147629):1–18. Available from: https://doi.org/10.1016/j.brainres.2021.147629
- Yvonne H.C, Potenza MN. Stress and Eating Behaviours. Minerva Endocrinol [Internet]. 2013;38(3):255–67. Available from: https://www.ncbi.nlm.nih.gov/pmc/articles/PMC4 214609/
- Timothy Houle JMN. Stress and Headache Chronification. Headache [Internet]. 2008;48:40–
   4. Available from: https://pubmed.ncbi.nlm.nih.gov/18184284/
- Lu Siyu, Wei Fang LG. The evolution of the concept of stress and the framework of the stress system. Cell Stress [Internet]. 2021;5(6):76–85. Available from: https://pubmed.ncbi.nlm.nih.gov/34124582/
- 5. Chowdhury D. Tension-Type-Headache. Ann Indian Acad Neurol [Internet]. 2012;15(1):83--8. Available from: 10.4103/0972-2327.100023
- Argyrakopoulou G, Simati S, Dimitriadis G, Kokkinos A. How important is eating rate in the physiological response to food intake, control of body weight, and glycemia? [Internet]. Vol. 12, Nutrients. 2020. p. 1–26. Available from: https://doi.org/10.3390/nu12061734
- Vallejo MA, Vallejo-Slocker L, Fernández-Abascal EG, Mañanes G. Determining factors for stress perception assessed with the Perceived Stress Scale (PSS-4) in Spanish and other European samples. Front Psychol [Internet]. 2018;9(JAN). Available from: https://www.ncbi.nlm.nih.gov/pmc/articles/PMC5 791241/
- Vidyadhara TR. Charaka Samhita. In: Charaka Samhita. 2013th ed. Delhi: Chaukhamba Sanskrit Pratishthan, Delhi; 2013. p. 123.
- Kaniecki RG. Tension-Type Headache. Headache Migraine Biol Manag [Internet]. 2015 Mar 13 [cited 2021 Dec 26];149–60. Available from: https://doi.org/10.1212/01.CON.0000418645.320 32.32
- 10. Burstein Rami, Noseda Rodrigo BD. Migraine:Multiple Processes,Complex

Pathophysiology. J Neurosci [Internet]. 2015;35(17):6619–29. Available from: https://doi.org/10.1523/JNEUROSCI.0373-15.2015

- Chu Min Kyung, Cho Soo-Jin, Kim Jae-Moon HS-H. Field testing the alternative criteria for tensiontype-headache proposed in the third beta edition of the international classification of headach disorders:results from the Korean headache-Sleep Study. J Headache Pain [Internet]. 2014;15(28):1– 9. Available from: https://www.ncbi.nlm.nih.gov/pmc/articles/PMC4 030019/
- Anheyer D, Klose P, Lauche R, Saha FJ, Cramer H. Yoga for Treating Headaches: a Systematic Review and Meta-analysis. J Gen Intern Med [Internet]. 2020;35(3):846–54. Available from: https://doi.org/10.1007/s11606-019-05413-9
- Lopresti AL. The Effects of Psychological and Environmental Stress on Micronutrient Concentrations in the Body: A Review of the Evidence. Adv Nutr [Internet]. 2020;11(1):103– 12. Available from: https://pubmed.ncbi.nlm.nih.gov/31504084/
- Shukla RDT. Charaka Samhita of Agnivesa. In: Charaka Samhita of Agnivesa. Delhi: Chaukhamba Sanskrit Pratishthan,; 2013. p. 123.
- Rajesh S, Ilavarasu J, Srinivasan T. Effect of Bhramari Pranayama on response inhibition: Evidence from the stop signal task. Int J Yoga [Internet]. 2014;7(2):138. Available from: https://www.ijoy.org.in/article.asp?issn=0973-6131;year=2014;volume=7;issue=2;spage=138;ep age=141;aulast=Rajesh
- Kuppusamy M, Kamaldeen D, Pitani R, Amaldas J. Immediate effects of Bhramari pranayama on resting cardiovascular parameters in healthy adolescents [Internet]. Vol. 10, Journal of Clinical and Diagnostic Research. 2016. p. CC17–9. Available from: https://doi.org/10.7860/JCDR/2016/19202.7894
- Attinà A, Leggeri C, Paroni R, Pivari F, Cas MD, Mingione A, et al. Fasting: How to guide. Nutrients. 2021;13(5):1–19.
- Owen OE, Hanson RW. Starvation. Encycl Biol Chem Second Ed. 2013 Jan 1;298–307.
- The Difference Between Fasting and Starvation Like Day and Night [Internet]. Siim Land. 2018 [cited 2021 Sep 18]. Available from:

https://siimland.com/difference-between-fastingand-starvation/

- 20. Analysis ABTTP. Prokerela [Internet]. Ennexa Technologies Pvt.Ltd. [cited 2022 Jan 3]. Available from: https://www.prokerala.com/health/ayurveda/prakr iti-analysis/prakriti-test.php
- E Leistra, JAE Langius, AM Evers M van B van der S et. a. Validity of nutritional screening with MUST and SNAQ in hospital outpatients. Vol. 67, European Journal of Clinical Nutrition. 2013. p. 738–42.
- Smita Beldar, Kirti Bhati. Evolution of Bhramari Pranayam in the Management of Menopausal Syndrome. Ayushdhara. 2020;(September):2791– 7.
- Fife TD. Dizziness in the Outpatient Care Setting. Contin Lifelong Learn Neurol. 2017;23(2):359– 95.
- 24. Desai R, Tailor A, Bhatt T. Effects of yoga on brain waves and structural activation: A review. Complement Ther Clin Pract [Internet]. 2015 May 1 [cited 2021 Dec 26];21(2):112–8. Available from: https://doi.org/10.1016/j.ctcp.2015.02.002
- 25. Kissileff HR. Satiety. ASDC J Dent Child [Internet]. 1984 Sep [cited 2021 Dec 26];51(5):386–9. Available from: https://pubmed.ncbi.nlm.nih.gov/6148365/
- 26. Gopal P.V Veena KKP. A CRITICAL APPRAISAL OF VATAJA SHIRASHOOLA WITH TENSION. Ayurpub. 2019;IV(4):1292–6.
- Kalyani Amrutha, S.Tonni Sanjeev J. Effect of Bhramari Pranayama on Dimensions of Health:A Meta-Analysis. Indian J Anc Med Yoga. 2017;10(2):49–52.
- 28. Samiksha S, , Thodge Kirti , RajandekarTejal AA.

To find out immediate effect of bhramari pranayama on blood pressure, heart rate and oxygen saturation in hypertensive patients. Int J Curr Res Rev [Internet]. 2020;12(19):193–7. Available from:

http://dx.doi.org/10.31782/IJCRR.2020.121919

- Saoji AA, Raghavendra BR, Manjunath NK. Effects of yogic breath regulation: A narrative review of scientific evidence. J Ayurveda Integr Med [Internet]. 2019;10(1):50–8. Available from: https://doi.org/10.1016/j.jaim.2017.07.008
- Maheshkumar K, Dilara K, Ravishankar P, Julius A, Padmavathi R, Poonguzhali S, et al. Effect of six months pranayama training on stress-induced salivary cortisol response among adolescents-Randomized controlled study. Explore (NY). 2021 Aug 3;S1550-8307(21):00147–6.
- Vialatte FB, Bakardjian H, Prasad R, Cichocki A. EEG paroxysmal gamma waves during Bhramari Pranayama: A yoga breathing technique. Conscious Cogn. 2009 Dec 1;18(4):977–88.
- 32. Trivedi GY, Saboo B. Bhramari Pranayama A simple lifestyle intervention to reduce heart rate, enhance the lung function and immunity. J Ayurveda Integr Med [Internet]. 2021;12(3):562–4. Available from: https://pubmed.ncbi.nlm.nih.gov/34364739/

How to cite this article: Raj P, Bhati K.R , Patwardhan R.P "Non-Pharmacological Approach Of Food & Yoga To Mollify Tension-Type-Headache Induced By Stress Incited Dharan Of Kshudha Vega (Suppression Of Urge Of Hunger) " IRJAY.[online]2022;5(4);20-32. Available from: https://irjay.com

DOI: https://doi.org/10.47223/IRJAY.2022.5403

### Table 1: Shows observations at a glance

\*95% C. I was maintained throughout the study

		ME	AN	X		%	OF											
PARA METE R	GR OU P		T T W	1 <sup>ST</sup> WE	VE TREAT	IMPROVEME NT 1 <sup>ST</sup> POST-		POSITIVE RANK		NEGATIVE RANK		TIE		Z	Z		P-VALUE	
				EK		I <sup>31</sup> WE EK	POSI- TREAT MENT FOLLO W UP	1 <sup>ST</sup> POST- WE TREAT EK MENT FOLLO W UP	1 <sup>ST</sup> WE EK	POST- TREAT MENT FOLLO W UP	1 <sup>ST</sup> WE EK	POST- TREAT MENT FOLLO W UP	1 <sup>ST</sup> WEE K	POST- TREAT MENT FOLLO W UP	1 <sup>ST</sup> WEE K	POST- TREAT MENT FOLLO W UP		
Karshy a	A	1. 7 3	0. 7 3	0	1	0.0 0	57.69	0	0	0	13	15	2	0	3.419	1	0.001	
	В	1. 5 3	0	0	1.53	0.0 0	100.00	0	0	0	13	15	02	0	-3.30	1	0.001	
Daurba lya	А	2. 4 0	0. 5 3	0.1 3	1.86	5.5 6	77.78	0	0	02	15	13	0	-1.41	-3.50	0.157	0	
	В	2. 8 6	0. 5 3	0	2.33	0	81.40	0	0	0	15	15	0	0	-3.49	1	0	
Vaivarn ya	А	1. 5 3	0. 3 3	0	1.2	0	78.26	0	0	0	15	15	0	0	-3.62	1	0	
	В	1. 3 3	0. 2 0	0	1.13	0	85	0	0	0	13	15	02	0	-3.31	0	0.001	
Angam arda	А	1. 6	0. 2	0.0 6	1.4	4.1	87.50	0	0	1	15	14	0	-1	-3.57	0.031	0	
	В	1. 7 3	0. 1 3	0.1 3	1.6	7.6 9	92.31	0	0	2	13	13	02	-1.41	-3.22	0.157	0.001	
Aruchi	А	2. 1 3	0. 2	0	1.93	0	90.63	0	0	0	15	15	0	0	-3.62	1	0	
	В	2	0. 2	0.0 6	1.8	3.3 3	90.00	0	0	1	14	14	01	-1	-3.40	0.317	0.001	
Bhrma	А	0	0	0	0	0	0	0	0	0	0	15	15	0	0	1	1	
Duratio	B A	0	0 0.	0	0 0.86	0	0 86.67	0	0	0	0 13	15 15	15 02	0	0 -3.60	1 0.317	1 0	
n of Headac he			1 3															
	В	1	0	0.0 6	1	6.6 7	100.00	0	0	1	15	14	0	-1	-3.87	1	0	
Nature of Headac he	А	1	0. 8 6	0	0.86	0	86.67	0	0	0	13	15	2	0	-3.60	0.317	0	
	В	1	0	0.0 6	1	6.6 7	100	15	13	0	0	0	2	-3.87	-3.30	0	0.001	
Charact eristic of Headac he	A	1	0. 1 3	0	0.86	0	86.67	0	0	0	13	0	2	0	-3.60	1	0	
	В	1	0	0.0 6	1	6.6 7	100.00	0	0	1	15	14	0	-1	-3.87	0.317	0	
Kshudh a	А	1. 1 3	2	0	0.86	0	76.47	0	13	0	0	15	2	0	-3.60	1	0	
	В	1	2	0	1	0	100.00	0	15	0	0	15	0	0	-3.87	1	0	

PARAMETER	GROUPS	% OF IMPROVEMENT	MANN WHITNEY'S U TEST	Ζ	<b>P-VALUE</b>
Karshya	А	57.69	85	-1.298	0.194
	В	100.00	-		
Daurbalya	А	77.78	90.5	-0.987	0.324
	В	81.40	-		
Vaivarnya	А	78.26	89.5	-1.077	0.282
	В	85	-		
Angamarda	А	87.50	98.5	-0.75	0.453
	В	92.31	-		
Aruchi	А	90.63	80	-1.53	0.126
	В	90.00	-		
Bhrma	А	0	112.5	0	1
	В	0	-		
Duration of Headache	А	86.67	97.5	-1.43	0.15
	В	100.00	-		
Nature of Headache	А	86.67	97.5	-1.43	0.15
	В	100.00	-		
Characteristic of Headache	А	86.67	97.5	-1.43	0.15
	В	100.00	-		
Kshudha	А	76.47	105	-5.98	0.55
	В	100.00	-		

# Table 2: Comparative Observations between Groups

### Table 3: Showing Observations of Stress Test with a comparison between the groups

PARAMETER	GROUP	MEAN		X	% OF	t t	<b>P-VALUE</b>	
		B.T	A.T		IMPROVEMENT	VALUE		
Stress Test (PSS-4)	А	10.2	9	1.2	11.76	11.23	0	
	В	11.66	10.2	1.46	12.57	6.81	0	
COMPARISON								
Stress Test (PSS-4)	А				11.76	-1.36	0.186	
	В				12.57			

FASTING	HUNGER/STARVATION
Voluntarily	Involuntary
Complete abstention from food in any shape or form	Absence of essential nutrients that could support the life of an organism.
Life-Saving	Life-Threatening
No loss of muscle mass	Loss of muscle mass
Energy level Maintained	Low energy level
You haven't eaten in less than 48 hours and haven't eaten in less than two weeks.	You have not eaten for several days or have consumed very few calories for more than two weeks.
Your body produces numerous hormones that aid in fat breakdown and blood sugar regulation.	There has been a decrease in the production of thyroid hormones, an increase in fat burning, and very low blood sugar levels.
You only get hungry once in a while, but when you do, you always feel satiated after eating.	You feel hungry all the time.

# Table 4: Difference between hunger and fasting at a glance

 Table 5:Similarities between Vatik Shira Shula & TTH

Rupa of Vatika Shirahshula	Symptoms of TTH				
Shankhanistoda, Ghatasambheda etc.	Typically involve the entire head commonly occipital and bilateral region.				
Sayam Kala (Bhavanti Tivranishi)	Moderately severe in the evening time.				
Prakasha Asahyata	Photophobia				
Shabda Asahisnuta	Phonophobia				
Shiroghrurnanam	Dizziness				
Nidra Alpata	Disturbed sleep				

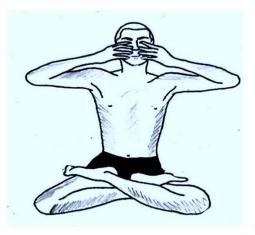


Figure 1:Diagram depicting the posture of the Interventional Group

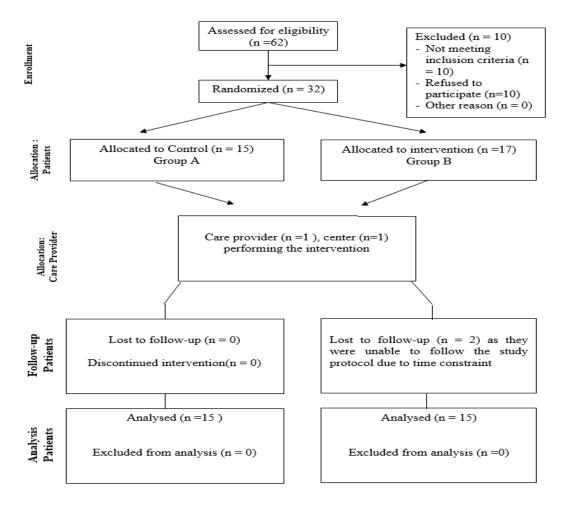


Figure 2: Flow chart of participants

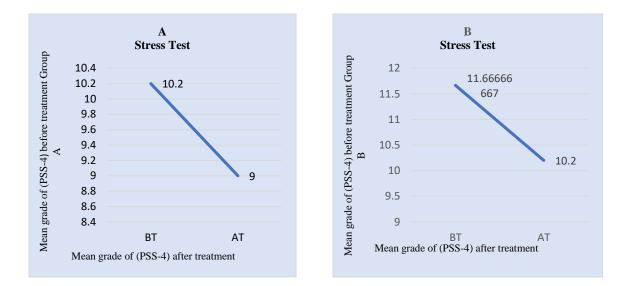


Chart1:A and B: Line Chart illustrating Stress Test in which X-Axis showing mean grade BT &Y-Axis showing mean grade AT