International Research Journal of Ayurveda & Yoga

An International Peer Reviewed Journal for Ayurveda & Yoga





Uttar Basti Can Enhance The Outcome of Intrauterine Insemination? Dr. Neha Dixit¹ Dr. Kamini Dhiman²

ICV-70.44- ISRA-1.318 VOLUME 4 ISSUE 3 March 2021

- 1. M.S. Stree roga evum Prasuti Tantra Department, All India Institute of Ayurveda, New Delhi
- 2. Associate professor, Stree roga evum Prasuti Tantra Department, All India Institute of Ayurveda, New Delhi

Corresponding Author: Dr. Neha Dixit M.S., Stree roga evum Prasuti Tantra Department, All India Institute of Ayurveda, New Delhi Mobile No. 9462472371 e-mail ID- nehadixit0411@gmail.com

Article received on 17th Feb 2021

Article Accepted 25th March 2021

Article published 31st March 2021

ABSTRACT: -


Background: Intra uterine insemination is a treatment modality of Assisted Reproductive technology for unexplained infertile couples before going to more invasive and expensive procedures. According to Ayurveda, the major pathogenesis of *Vandhyatva* (Infertility) is *vata* vitiation and it is already said that yoni never be vitiated without *Vata dosha*. *Uttar basti* (Intra uterine Instillation of medicine) is a unique local treatment procedure in gynecological disorders. Aims and Objectives: The aim of the study was to evaluate the role of *Uttar basti* (Intra uterine Instillation of medicine) on Intra Uterine insemination in unexplained infertility couples.

Materials and Methods: After obtaining CTRI registration, total 20 cases of Unexplained infertility were registered and treated with *Dhanwantar taila uttar basti* followed with pre-ovulatory and post ovulatory Intra Uterine Insemination.

Results: The result was assessed using the 'Proportion t test'. After 3 cycle treatment, significant results were observed in terms of clinical pregnancy.

Conclusion: *Uttar basti* (Intra uterine Instillation of medicine) was found effective to enhance Intra Uterine insemination success rate and also increasing size of follicle & endometrium thickness.

Key Words: Intra Uterine Insemination, *Uttar basti, Dhanwantar Taila*, Unexplained Infertility, *Vandhytva*



This work is licensed under a creative attribution -Non-commercial-No derivatives 4.0 International License common

How to cite this article: - Dr. Neha Dixit, Dr. Kamini Dhiman, *Uttar basti* can enhance the outcome of Intrauterine Insemination? IRJAY, March: 2021, Vol-4, Issue-3; 1-10; https://doi.org/10.47223/IRJAY.2021.432

INTRODUCTION:

It is very pleasurable experience for a couple to have a child in their life. When couples get married, they often view parenthood as the next stage in their family life. When couples not achieve conception within one or more years of regular unprotected coitus, it defined as Infertility. Main responsible factors for female infertility are ovulatory disorders (30-40%), Tubal factors (25-35%) and Endometrial factors (1-10%). Male infertility is the prime category in approximately 25% of cases and contributes to a further 15-25% of the remaining cases¹. In spite of all that, approximately 15% cases of infertility remains unexplained². Intra Uterine Insemination is a simple and cost effective treatment option for unexplained infertile couples before going to more invasive and expensive procedures like IVF. Natural cycle may not be very effective for unexplained infertile couples in comparison to super ovulation with IUI. Ovarian stimulation improves cycle fecundity rate but its increases cost of treatment and carries risk of ovarian hyper stimulation syndrome and multiple pregnancy.

In Ayurveda, infertility considered as *Vandhyatava* (Infertility) and have different prospective about conception. *Ritu* (Menstruation), *Kshetra* (Uterus), *Ambu* (Nutrition) and *Beeja* (ovum and sperm) are described as essential factors for conception. Not only their presence but also functional optimization is necessary for conception. *Doshas* are the root cause of any disease and *Vata dosha* is predominant *dosha* in case of *Vandhytva*(infertility). The *Basti* karma (medicated enema) *is* considered as best therapy in all therapies for treatment of vitiated *Vata*

dosha. Uttar basti (Intra uterine Instillation of medicine) is very unique procedure and important part of Sthanika chikitsa in gynecological disorders. The study was plan to see the role and effect of Uttar basti along with Intra Uterine Insemination in the management of Unexplained infertility.

AIMS AND OBJECTIVES:

The study was aimed to evaluate the effect of *Uttar* basti on Intra uterine Insemination in the management of Unexplained infertility.

MATERIAL AND METHODS:

It was an open-label prospective clinical study. After CTRI registration (CTRI/2019/07/020066) of the study, total 20 patients who fulfilled the criteria of Unexplained infertility were enrolled for the study irrespective of their caste and religion.

Criteria for selection of cases:

Female patients between 20 to 35 age group attending infertility OPD of Stree roga evum Prasuti tantra department were incorporated who had complaint of unable to conceive after cohabiting with husband more than two years and diagnosed as a patient of unexplained infertility either primary or secondary on the basis of standard fertility investigations, which include semen analysis of husband (According to WHO criteria), assessment of ovulation, and tubal patency test. Patients having Anovulatory cycle, Tubal blockage, Anatomical defect of reproductive tuberculosis. carcinoma, Sexually transmitted disease like VDRL, HIV were excluded from the study. Total 20 patients were registered for the study

and all the patients completed the trial.

Selection of the drug:

Among all type of *Sneha*, *taila kalpana* is considered as best for *Vata dosha* alleviation. Acharya charaka quoted that '*n tailadanat paramsti kinchit dravyam visheshena samiranrte*³.' With pacification of *Vata*, *taila* is also beneficial for the cleaning of female reproductive tract (*yoni vishodhan*)⁴. *Dhanwantar taila* mentioned for *Vata dosha* pacification (*sarva vatavikarjit*) and all *Yoni roga* (gynecological disorders) in *Sahstra yoga sangrah*⁵. Taking all these points into consideration, *Taila kalpana* (oil preparations) is selected in the form of *Dhanwantar taila* for '*Uttar basti*'.

Treatment Protocol:

After cessation of menses one *Matra basti* (therapeutic enema) was given to the patient with *Dhanwantar taila* and next day *Erandamoola kashya* and *Shatpushpa kalka Niruha basti* was given followed by *Yoni dhawan* (vaginal douching) with *panchvalkal kashya* and *Uttar Basti* with *Dhanvantar taila*. Next 2 day's *Uttar basti* was done following *panchvalkal kashya yoni dhawan*. After completion of *Uttar basti*, pre-ovulatory & Post ovulatory Intra uterine Insemination was done. The couples, having failed IUI were subjected to repeat IUI, until pregnancy was achieved or 3 cycle of IUI.

Criteria for Assessment:

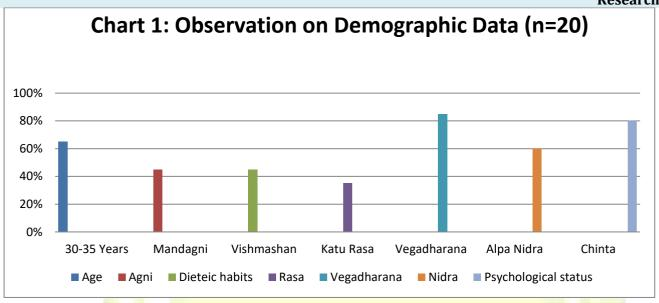
The result was assessed on the basis of clinical pregnancy.

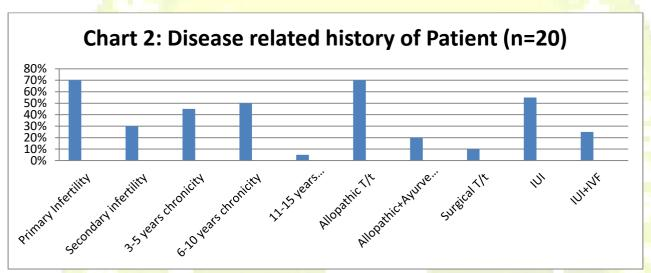
OBSERVATIONS:

In this study, majority of the patients (65%) were reported from 30-35 years age group followed by

24 -29 years. Maximum patients of this study have already completed treatment at various centers of infertility and gone through some ART therapies also. It might be the cause the maximum patients in this study falls under the higher age group. Increasing age also creates anxiety in the patients. Agni is responsible for proper physiological functioning of body and majority of the patients (45%) had *Mandagni*. Maximum patients (45%) had improper dietetic habits (vishmasana) which adversely affect the digestive power. Vitiation of Agni (digestive power) ultimately disturbs the Aharpaka which leads to disease condition. Maximum patients (35%) were having preference of katu rasa (pungent) in their diet. Katu rasa (pungent) have Vata and Aagneya guna predominance. If its intake in excessive amount it leads to *Vata dosha* related diseases. In excessive amount, Katu rasa (pungent) indicated as 'Avrushvakara'.

85% % patients had Vegadharana (suppression of natural urges) history in context to Mala (stool), mutra (urine) and Adhovata vega (Flatus). These urges are the physiological body reflexes which are generated to eliminate body toxins. All the urges (Vega) altered the normal physiology of body by *Vegdharana* (suppression of urges) because they directly cause the vitiation of Vata dosha and especially these 3 Vegas are affecting the Apan vayu. 'Vrishyta and klaibyata' (infertility) both are dependent on *Nidra* (sleep). 60% patients suffering from Alpa nidra (less sleep) and it causes the aggravation of *Vata dosha* which may lead to Vandhyatava (infertility) and also this type of disturbed sleeping pattern may be due to psychological stress of patients which is a major causative factor in Vandhytva. (infertility) (Chart 1&2)





Effect of therapy:

It was observed that After 3 cycle of Intra Uterine Insemination, 7 patients conceived and one patient conceived just next cycle of completion of therapy during follow-up period. Success rate of pregnancy is achieved as 40%, which is significant (proportion

't' test=3.57, p<0.001) in terms of clinical pregnancy. According to type of Infertility, 5 out 14 patients with primary infertility and 3 out of 6 with secondary infertility had conceived successfully suggesting conception rate of 35.7% and 50% respectively but this difference is not statistically significant. (Table 1&2)

Table 1: Effect of Therapy

No. Of	Patients who	Patients who conceived	Patients with	p- value	
Patients	conceived after	during Follow-up period	Negative results		
	IUI				
20	7	1	12	Proportion 't' test=3.57	
				and p<0.001)	

Table 2: Effect of therapy according to Type of infertility

Infertility	Total Patients	patients Conceived	%	Conception Rate
				(% conceived)
Primary	14	5	35.7	40.0
Secondary	6	3	50.0	

Effect of Therapy On size of Follicle and Endometrial thickness:

After treatment, Improvement in size of follicle was seen in 10 out of 20 patients and all 20 patients'

shows improvement in endometrium thickness. On statistical analysis, Uttar basti was found effective (p<0.001) on improvement of size of follicle and endometrial thickness. (Table 3)

Figure 3: Size of Follicle before and after treatment

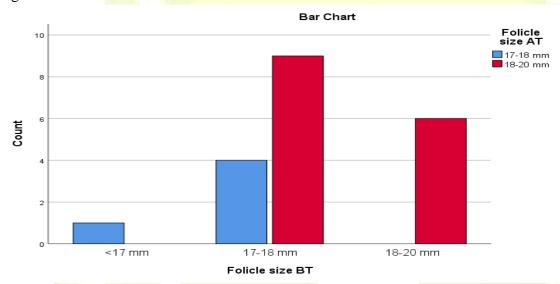


Table 3: Effect of *Uttar basti* on size of Follicle and Endometrial thickness:

1	ВТ	AT	Mean Difference	Std. Error Mean	95% Confidence of the Diff UPPER	Interval ference LOWER	T-Test	DF	Significant (2-tailed)
Size of Follicle (BT-AT)	2.25	2.75	-0.50	0.11	-0.74	-0.25	-4.35	19	0.00
Thickness of Endometrium (BT-AT)	2.65	3.80	-1.15	0.08	-1.32	-0.97	14.03	19	0.00

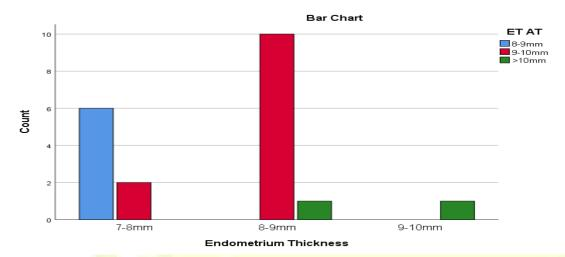


Figure 4: Endometrial thickness before and after treatment

DISCUSSION:

After analyzing the effect of *Uttar basti* on Intra uterine insemination in terms of clinical pregnancy, highly significant results show the efficacy of Dhanwantar Taila Uttar basti on Intra Uterine insemination. Ayurveda accepts karya-karana bhava (effect and cause) relationship and according to this theory, any event does not take place without any causative factor. Hence, even if no deformity is seen in diagnostic tests it is not possible that without any malfunction Vandhyatava (infertility) happens and in case of unexplained infertility it indirectly indicates insufficiency of essential factors. Doshas govern all the functions of body and they are the prime factors to cause any disease condition. In Vandhytva (infertility), the role of Vata has certainly an edge over the other two doshas. Uttar basti has its specific action on vata dosha as well as the Vataanulomana and stotoshodhaka effect of basti is well known.6

'Loka and purush' concept of Ayurveda considers human being as a 'whole' involving body-mind-spirit and not merely a composite of cells, tissues or organs⁷. So, *Uttar basti* acts on whole *Aartvavaha srotas* (channels carrying menstrual blood) and leads to the *Sarvdehic kshetra shudhi* (Body detoxification) instead of *Sthanika kshetra shudhi*

(Local Cleanliness). *Uttar basti* rejuvenate the cells of endometrium and fallopian tubes and purifies the uterovaginal passage⁸ Acharya charaka quoted that branches of a tree covered with soft beautiful leaves when it is irrigated at root level and at proper time it gives so many flowers and fruits. Similarly, by the use of *Basti* (medicated enema), person attains health and gets progeny⁹. The medication introduced through *Uttar basti* may be absorbed through the endometrium blood vessels and reach the systemic circulation by which it acts on whole body. Many research studies support this statement. Cicinelli E. et al (2001) carried out a study to investigate the mechanisms and kinetics of vaginato –uterus distribution. In this study, uterine activity appeared after 60 minutes and Thyroid uptake minutes of appeared after 180 administration of ^{99m} Tc-pertechnetate¹⁰. Another study of Golomb G. et al (1993) which carried out on rats concluded that intrauterine administration of both insulin and calcitonin is bioequivalent to subcutaneous injection. These studies suggested that intra uterine drug administration act on whole body by absorbing in systemic circulation¹¹.

Oil has *Sneha* (oiliness), *guru* (heavy) and *Ushna* (hot) properties by which it alleviates *Rukhsa* (dry), *laghu* (light) and *sheeta guna* (cold) of *Vata dhosha*.

Tila taila, (sesame oil) which is used as a medium in preparation of Dhanwantar taila has Singdha (unctuousness), vyavayi (spreads throughout the body without undergoing any transformation / digestion), vikasi (quick spreading), sukhsma (fine) and Garbhashaya shodhana (cleaning of uterus) properties¹². Lipophilic actions of *tila taila* (sesame oil), easily facilitate transportation to a target organ and find delivery inside the cell; because cell membrane also contains lipids¹³. Acharya Susruta and Bhava prakash mentioned that Tila taila (sesame oil), has both *Brihana* (Nourishing) and Lekhana (scrapping) properties. It corrects the Srotas (channels) constricted by Singdha (unctuousness), sukhsma (fine), mridu (soft) and Sara properties while its Ushana (hot), tikshana (sharp), sukhsma and Sara properties facilitate Lekhana karma (emaciation). Therefore, due to Lekhana guna (scrapping) it corrects Srotorodha (obstruction of chaneels) and its Brihan (Nourishing) & Preenan guna nourishes the channel. Lavan (salt) is also one of the ingredients of Dhnwantar taila. Acharya charka mentioned that 'Salavan sneha' (oil preparation with salt) enhance the properties of *Sneha* and also facilitates the entry in Sukhma srotsa (fine channels). Wang R et al (2019) study concluded that Pregnancy rate increases in those infertile women who received oilbased contrast medium for tubal flushing in comparison to those women who received water based contrast medium for tubal flushing¹⁴.

The main ingredient of *Dhanwantar taila* is *Bala moola* (*Root of Sida cordifolia*). By *Guru* (heavy), singdha (unctuousness) and *Madhura* (sweet) properties, *Bala* (*Sida cordifolia*) acts on vitiated *Vata dosha* while it treated *Piita dosha* by *Madhura* and *Sheeta* (sweet and cold) properties. It gives strength to the *Aartvavaha srotas* or reproductive tract as its name suggests that it is providing strength or power. Due to '*Kshatnashnam*' property it improves the healing process of reproductive tissues and by '*Brihaniya*' (nourishing) property it stimulates the endometrial growth. Acharya charka mentioned that *Bala* (*Sida cordifolia*) helps in conception & promotes fertility (*Prajasthapan*) and

it is also quoted as 'sangrahika-balya-vataharanam'. Due to these qualities bala may enhance the endometrium receptivity which may be helpful to achieve conception.

Dashmoola dravyas are mentioned as Shothahara mahakashya (Group of medicines which act on shotha/ swelling/edemase) and balance all three doshas (Tridoshahara properties). Many research studies show its Analgesic and anti-inflammatory properties. *Kola* is good source of vitamin A and C. It has anti-oxidant, wound healing and Antiinflammatory properties¹⁵. Katib S.Al. et al study Results show that Vitamin C supplementation significantly increases the endometrial thickness for both fertile and infertile women. This study described that vitamin C may have indirect effect on endometrial thickness by its effect on ovarian hormones of progesterone and estrogen¹⁶. Kulatha (Dolichos biflorus) is excellent source of iron and manganese while *Yava* (barley) contains copper, zinc and vitamin E¹⁵. Many studies suggested the role of micro elements in fertility. Jorge E. chavarro et al study suggested that consumption of iron supplements and non heme-iron may decrease the risk of ovulatory infertility¹⁷. Zinc also plays an important role in sexual development, ovulation and the menstrual cycle in females and has shown in reducing complications in pregnancy¹⁸. Bawa R. & Tyagi S. study results show the significantly lower plasma copper concentration in cases unexplained infertility as compared to control group of subjects. This study concluded that copper deficiency might have a role to play in the etiogenesis of unexplained infertility¹⁹.

vacha Triphala, (Acros calamus), kushta (Saussurea lappa) and ela (Elettaria cardamomum) all these dravyas are mentioned as Yonidoshahara by Acharya susruta²⁰. Sariva (Hemidesmus indicus) and Manjishta (Rubia cordifolia) ingredients have Rakta prasadaka (blood purifying) properties while Rakta Chandan (Santalam album), shoorparni and Vidarikand (Pueraria tuberosa) all are having Vrashva (aphrodisiac) property. Acharya Bhavaprakash mentioned Soya (Soybean) as Yoni shoola nuta (analgesic)²¹. Shatavari (Asparagus

Racemosus) has aphrodisiac, anti-inflammatory and blood purifying properties and it enhances folliculo genesis and ovulation, prepares the womb for conception and prevents miscarriages²². All these ingredients of *Dhanwantar taila* act combinedly on *Tridosha* and correct the *Srotorodha* (obstruction of channels). It stimulates the endometrial and ovarian receptors and by systemic circulation it acts on Hypothalamus-pituitary-ovarian axis. So, *Dhanwantar taila uttar basti* influenced the IUI results.

CONCLUSION:

With Dhanwantar taila is highly effective on success of Intra Uterine Insemination as is evident by the results of the study. It is also a cost effective, time saving and easily accessible ayurvedic therapy. Current study was carried out on small sample size for limited time period and it showed hopeful results. Working on large sample and long duration treatment may help to bring better result.

Acknowledgement:

Authors wish to thank the Director, All India Institute of Ayurveda and Technical staff of *Stree roga evum Prasuti Tantra* Department

Funding: All India Institute of Ayurveda provided funding of this research work.

Conflict of interests: Nil

REFERENCES:

1)Cedars I.M. Infertility practical pathway in Obstetrics & Gynecology. McGraw hill medical publishing division, 2005, Page no. xv

- 2) Rao K.A. and Carp H. The infertility Manual. Jaypee brothers medical publishers (P) LTD, 2009, third edition, [page no. 77]
- 3) Sastri R. et al, editor. The Caraka Samhita of Agnivesa, Part 2, Siddhi sthana Ch.1, Ver.29. Chaukhambha bharati academy, Varanasi, Reprint 2013, pg969.

- 4) Sastri R. et al, editor. The Caraka Samhita of Agnivesa part1, Sutra sthana Ch13, Ver. 12 Chaukhambha bharti academy, Varanasi Reprint 2013, pg 256
- 5)Ramnivas Sharma, Surendra Sharma. sahastrayoga taila prakrana, Chaukhamba Sanskrit Series Delhi, 2012, p. 74.
- 6) Dhiman K. et al. Ayurvedic management of udavarta yoni vyapada (Dysmenorrhoea) with Kashtartavahara (KH) compound and Dashmool-Trivrita Taila Uttar Basti: A clinical study, Indian journal of Ancient Medicine and Yoga, July-sept. 2009; 2(3):175-182.
- 7) Patwardhan B. Ayurveda and system biology, Annals of ayurvedic medicine, 2014; 3(1,2):5-7.
- 8) Dhiman K.et al. Ayurveda treatment protocol in the management of Multifactorial female Infertility: A Rare Case study, International journal of Ayush case report, July-Sept 2018;2(3): 1-5.
 9) Sastri R. et al, editor. The Caraka Samhita of Agnivesa, Part 2, siddhi sthana, Ch.1, Ver. 29, Chaukhambha bharati academy, Varanasi, Reprint 2013, pg969.
- 10) Cicinelli E. et al. Absorption and preferential vagina-to-uterus distribution after vaginal administration of (99m) T_c- pertechnetate in postmenopausal women, 2001; 76(6):1108-1112.
- 11) Golomb G. et al. A new route of drug administration: Intrauterine delivery of insulin and calcitonin, Pharm Res., 1993;10 (6): 828-833.
- 12) Kaviraj Ambikadutta shastri, editor. Susruta Samhita, Part 1, Sutra sthan, Ch. 45 Ver. 112, Chaukhambha Sanskrit sansthan, Varanasi, Reprint 2014, , pg 230.
- 13) Ramesha A. and Shivram M.K. To study the efficacy of kampillakadi taila as-Vranaropak in sadyovrana, International journal of

pharmaceutical science invention 2015; 4 (6), Pg 45-52.

- 14) Wang R. et al. Effectiveness on fertility outcome of tubal flushing with different contrast media: systemic review and network meta analysis, Wiley online library, 2019; 54:172-181.
- 15) Mahajan D. and bhoyar M. Post-Natal care in ayurveda with special reference to sutika paricharya, Ayurpharm-International journal of ayurveda and allied science, 2013; 2(9):273-280.
- 16) Al-Katib S.R. et al. Effects of vitamin C on the endometrial thicknessand ovarian hormones of progesterone and Estrogen in Married and Unmarried women, American journal of research communication, 2013; 1(8):24-31.
- 17) Jorge E. et al. Iron intake and risk of ovulatory infertility, Obstetrics and Gynecology, Nov. 2006; 108(5): 1145-1152.
- 18) Murarka S et al. Role of zinc in reproductive biology, Journal of reproductive medicine & Infertility, May 2015; 2(2): 1009.

- 19) Bawa R. and Tyagi S. Correlation of microelements like plasma copper and zinc concentrations with female infertility, International journal of Reproduction, contraception, Obstetrics and Gynecology. 2017 Jun; 6(6): 2351-2353.
- 20) Kaviraj Ambikadutta shastri, editor. Susruta Samhita, , Part 1,Sutra sthan Ch. 38 Ver. 55, Chaukhambha Sanskrit sansthan, Varanasi, Reprint 2014, pg187.
- 21) Bhaya Misra. Bhayaprakasa of sribhaya misra including Bhayaprakasa nighantu portion edited with the 'vidyotini' hindi commentary by sri brahmasankara misra and Sri rupalalaji vaisya, Chaukhambha Sanskrit bhawan, Varanasi, Reprint 2015
- 22) Sharma K, and Bhatnagar M. Asparagusra cemosus (Shatavari): A versatile Female tonic, International journal of pharmaceutical & Biological archives, 2011; 2(3):855-863.